


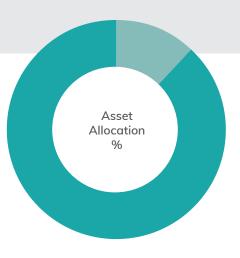




This portfolio is suitable for clients who are focused on accumulating their wealth over the long-term (15 years or longer) and are willing and able to take high risks. The portfolio invests in Developed and Emerging Market equities with no allocation to fixed income. This portfolio is suitable for those who want high returns at the expense of significant short-term volatility.



- Global Core Equity Fund 88
- EM Large Cap Core Equity Fund 12



PERFORMANCE

Cumulative			Annualised		
1 Month -7.25%	3 Months -4.13%	6 Months -15.93%	1 Year -14.74%	2 Years 6.17%	Since Inception 8.46%

BEST AND WORST 12-MONTH RETURNS

Worst	Average	Best
-14.74%	13.11%	+53.70%

Portfolio Details - Equities Component

Number of companies: 9,349

TOP 10 HOLDINGS

Apple	2.77%	Johnson & Johnson	0.52%
Microsoft Corp	2.28%	Berkshire Hathaway Inc	0.52%
Alphabet Inc	1.40%	Taiwan Semiconductor Manu. Co Ltd	0.46%
Amazon Inc	1.22%	Pfizer Inc	0.44%
Meta Platforms Inc	0.58%	Exxon Mobile Corp	0.43%

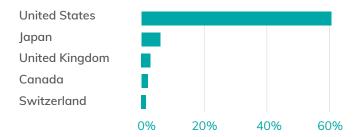
Source: Dimensional Fund Advisor. Data accurate as of: 30 Sep 2022

Past Performance is not indicative of future performance. Returns are gross of advisory fees and it is assumed that the portfolio is rebalanced half yearly. Returns less than 1 year are cumulative while returns 1 year onwards are annualised. Inception date of portfolio considered to be May 2019.

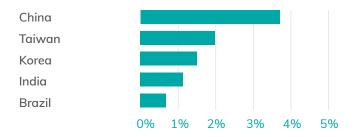
Developed Markets (DM) 88 Emerging Markets (EM)



TOP 5 COUNTRY ALLOCATIONS (DM)



TOP 5 COUNTRY ALLOCATIONS (EM)



SECTOR ALLOCATIONS

12

